





The Specialized Migration Survey (PHILIPPINES)

Wilma A. Guillen
Philippine Statistics Authority

Migration Workshop 4-8 February 2019 Bangkok, Thailand





Management System ISO 9001:2015



Background

Issues & Challenges

Action Done & plan

Specialized Migration Survey)

(including The

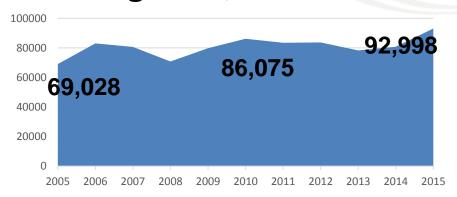


Efforts on improving migration data: Creation of TWG-Migration Statistics in 2009>>>Inter-Agency Committee on Migration Statistics in 2013

> Increasing number of Filipino overseas migrants (Source: CFO)

10M in 2013 6M in 2000

Registered Filipino Emigrants, 2005-2015







Efforts on ...

Increasing Economic contribution of Filipino overseas migrants (Source: BSP)

22M in 2015



6M in 2000



Efforts on ...

- Increasing vulnerabilities of Filipino overseas migrants
 - repatriation
 - In distress
 - Human trafficking



Efforts on ...

Various data sources of miGration data:

General Sources of Administrative data



DFA,CFO: Estimates of Filipino Overseas;





POEA: Deployment of Overseas Filipino Workers



DOLE: Alien Employment



BI: Aliens and Foreign Nationals







Efforts on ...

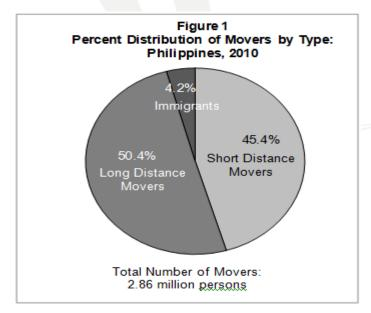
Various data sources of miGration data:

Census/Survey Data



PSA:: CENSUS data Domestic & International migrants

PSA: Survey on
Overseas Filipinos,
data on the
Number &
remittances of OFWs



ISSUES/Challenges

- Official Migration data from census is limited to residence five years ago and frequency is every 10 years;
- 2 Migration data from various administrative sources needs further review as to adherence to standard concepts and definitions, and data quality; and
- Inadequate migration data for evidenced-based policy making and program development for demographic, labor market and migration and development concerns

Action done and Plan

- 1. Strengthened coordination with multi-sectoral ministries in the Philippine Statistical System (Republic Act 10625, Sept. 2013)
 - Re-organized the PSS and merging og four major statistical agencies into a central statistics authority, the PSA
 - Creation of inter-agency committees (IAC), including the IAC on Migration Statistics as the forum for the discussion of issues and concerns raised by producers, users, and stakeholders of sectoral and agency-specific statistics



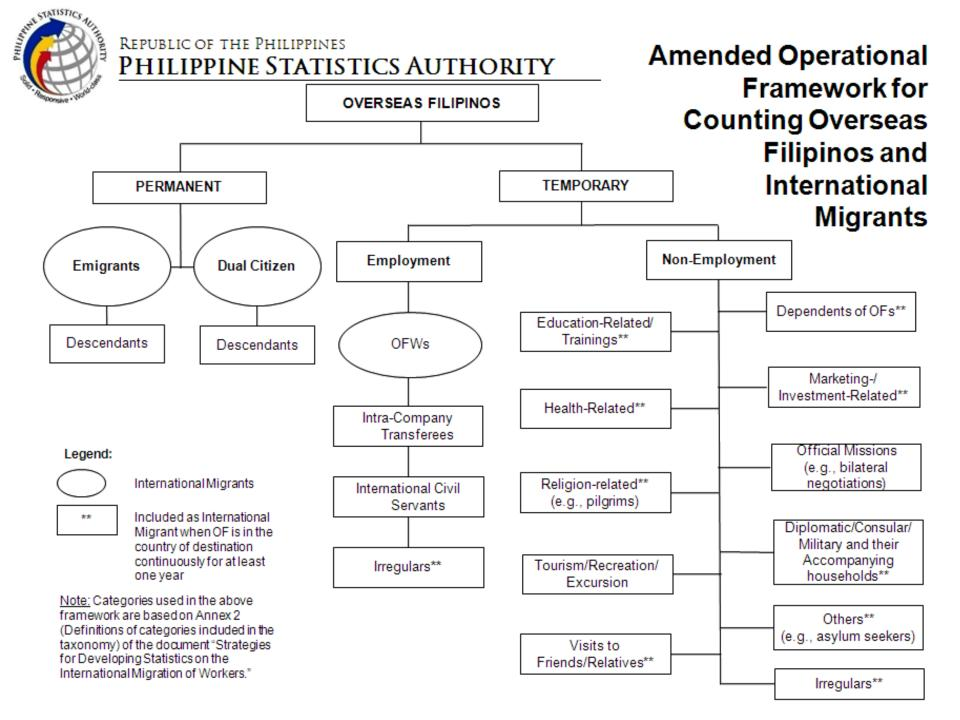
Formulated two statistical polices by the PSA BOARD, the highest policy-making body on statistics (RA 10625)



Republic of the Philippines Philippine Statistics Authority Board

PSA Board Resolution No. 07 Series of 2017

APPROVING AND ADOPTING THE AMENDED OPERATIONAL FRAMEWORK FOR COUNTING OVERSEAS FILIPINOS AND INTERNATIONAL MIGRANTS





Strengthened coordination...

Formulated two statistical policies:

PSA BOARD RESOLUTION No.08, Series of 2017

Approving and Adopting the Official Concepts and **Definitions on Internal and International Migration** For Statistical Purposes



- Data quality framework for administrative data
- Review of administrative forms with the end view of prescribing the use of statistical standards (official concepts, definitions, etc); and core data items for statistical purposes









3. Conduct of Specialized migration survey to address the inadequacy of migration data for evidenced-based policy making





<u>Overview</u>

- The Philippine National Migration Survey (NMS)
 2017 is the first survey on migration in the country.
- It has a nationwide coverage.
- Field Operations started in May 2018.

<u>Overview...</u>

- The NMS is conducted in collaboration with the University of the Philippines System (UP System), specifically, with the University of the Philippines Population Institute (UPPI).
- A Memorandum of Agreement (MOA) binds the PSA and UP System in the conduct of the NMS.
- The specific function of the UPPI is the implementation of the 4 component activities: field operations, data processing, generation of statistical tables, and report preparation.



Specific Objectives of the NMS

- Estimate international and inter-regional <u>migration</u> flows and major <u>migration streams</u>;
- Examine different types of migration and characteristics of internal and international migrants;
- Determine levels, patterns and processes of internal and international migration; and,
- Identify factors that affect the levels, patterns and processes of internal and international migration.



Sampling Design

Domain: Region


Sampling Frame: 2013 Master Sample (MS) which adopted

- a Two-stage cluster sampling
- First Stage: PSUs (Brgys/EAs or group of adjacent small brgys/EAs)
- Second Stage: SSUs Housing units/households (HUs/HHs)

Sample Size:

- 4 replicates of the 2013 MS = 2,940 PSUs
- Approximately 45,000 HUs/HHs

COST: 70 MPhP = 1.37 M USD (@PhP51/1USD)



Sampling Design

Questionnaires and Respondents:

Questionnaire	Respondent
Household Qre	HH head or any responsible member of HH
Individual Qre	 Each HH members at least 15 y/o who is classified as "Migrant", and One HH member classified as "Non-Migrant" selected randomly using Kish Method

Data Collection: CAPI - based

Re-use of tablets utilized in the NDHS

Note: "Migrant" - resided or stayed continuously for 3 months or more in any city/municipality and province or country other than his/her current residence.

Household Questionnaire

- 1. Geographic identification and other information
- 2. Demographic characteristics
- 3. Education
- 4. Economic activity
- 5. Migration experience
- 6. Internally displaced persons
- 7. All former household members who permanently moved and now residing abroad (demographics, education, destination, reason for moving and date of departure)
- 8. Housing characteristics



Individual Questionnaire

- 1. Geographic identification and other information
- 2. Respondent's background
- 3. Migration history
- 4. International migration (includes recruitment cost)
- 5. Engagement in migration association and training/education abroad
- 6. Return migration
- 7. Internal migration
- 8. Current job/business and remittances
- 9. Migration intentions
- 10. Involuntary labor/work arrangement

Status of the NMS:

- On-going data processing
- Report Writing
- Dissemination in May 2019





Thank You!



Email: sdg@psa.gov.ph



http://www.psa.gov.ph



/PhilStatAuthority



@PSAgovph

